



WELCOME TO ELDDIS INSPIRING TRAVEL SINCE 1964

2024 proudly marks the 60th Anniversary of Elddis!

6 Decades ago, Siddle Cook, his wife Mary and son Raymond, after holidaying in touring caravans throughout the 1950s, felt they could make some bold improvements to the experience they had and began designing a range of small touring caravans in their premises in Consett, County Durham.

Production began, with two popular models of caravan - the Whirlwind and Tornado - and marketed under the name Elddis (his name 'Siddle' spelled backwards!) They were a runaway sales success and paved the way to Elddis becoming a household name.

60 years later, the company is stronger than ever, owned by Europe's largest leisure vehicle manufacturer, Erwin Hymer Group, in turn part of the largest leisure vehicle manufacturer in the world, THOR Industries Inc. and now proudly manufacturing products under three distinct brand names, Elddis, Xplore and Buccaneer, all from the same County Durham home base.

The motorhome portfolio has developed and grown over this time too with Elddis motorhomes ranges and specifications to suit everyone.

You will have seen our vehicles on the road, en-route to an exciting holiday destination or on a spontaneous road-trip adventure. Our Elddis Caravans, Motorhomes and Campervans are instantly recognisable by their head-turning style and proud Elddis livery!

Table of contents

60th Anniversary of Elddis	2
Introducing Elddis	4
- Accordo Range	6
- Autoquest Range	20
Standard Equipment	40



INTRODUCING ELDDIS

High Levels of Standard Specification.

With every Elddis product we aim to provide a high level of specification as standard.

Of course, options are available for those wishing to adjust or customise the specification of their vehicle.

	_	_
	_	
	_	
	_	

Standard Car License

To ensure our range is accessible to all, every motorhome we offer can be driven on a standard car drivers license.

The maximum weight of 3500Kg means there is no need to resit a test and upgrade your license.

Storage and More Storage

Some storage areas are obvious, others less so. All our motorhomes come with overhead cabinets in lounge and sleeping areas, some with hanging wardrobes, all with spacious kitchen cabinets.

In addition, wherever we have space, the areas have been utilised to provide additional storage, such as under lounge seating, ideal for cushions, bedding and winter coats and under single or double beds, where fitted, all provide options for additional storage.



Every Berth Gets A Seatbelt

At Elddis, safety is our top priority. That's why every motorhome we produce has a seat, with a seatbelt, for every sleeping berth on board.

Style, Comfort & Durability

Our range goes through ongoing development programmes, and this includes interior trim, fabrics, upholstery and cabinet finishes.

You will be instantly aware when entering any of our motorhomes the quality of the seating with firm and supportive cushioning and quality to the touch fabrics.



Interior Walls

For the 2025 season, all Elddis motorhome models will be manufactured with HaloTEC interior wall material.

HaloTEC is manufactured by RENOLIT using their innovative 'RENOLIT CORK-STOCK' material.

HaloTEC is seamless, meaning no wall joins anywhere inside your motorhome. It is also water resistant, lightweight and durable and creates a beautiful interior wall finish.





The Compact Motorhome Range. accordo

accordo

Built on the Low Line FIAT Series 2 Chassis, the Elddis Accordo 5.99M long range of compact coachbuilt motorhomes offer that little bit extra space compared to the Autoquest CV Campervan range.

> At 9cm/3.5in wider and 4cm/1.5in taller, the range is streamlined, easy to handle and manoeuvre.

> > Ideal for those new to motorhome travel or upgrading from a campervan.

> > > The Accordo is the perfect first step on the coachbuilt motorhome ladder.



60TH ANNIVERSARY DIAMOND EDITION

In celebration of our 60th Anniversary, we are proud to announce the Diamond Edition which will be standard during the 2025 model year on all Elddis coachbuilt motorhomes.

Externally, this fabulous edition, available for one year only, includes alloy wheels, leather steering wheel, chrome air vents and striking new external graphics which incorporate the 60th Anniversary logo and really makes this celebration year range stand out from the crowd.

The 60th Anniversary logo is carried through into the new interior scheme where the stylish new 'Mara' upholstery, a beautiful light grey shade with soft and subtle leatherette accents is offset with subtly tagged 60th Anniversary cushions along with new side wall finishes in 'Tibero with Platino' and 'Linum Haithabu'.

Accordo	105	120	135
Base Vehicle			
Berths	ŶŶ	ŶŶ	ŵŵŵ
Seatbelts	2	2	4
Fiat Ducato Euro 6E Engine Motorhome Chassis			
Engine capacity	2.2	2.2	2.2
Engine power	140bhp @ 3550rpm	140bhp @ 3550rpm	140bhp @ 3550rpm
Engine torque manual	350Nm @ 1400rpm	350Nm @ 1400rpm	350Nm @ 1400rpm
Wheels	16" Alloys	16" Alloys	16" Alloys
Tyres	225/75 R16 118 CP	225/75 R16 118 CP	225/75 R16 118 CP
Weights & Dimensions			
Exterior length	5.99m/19'8"	5.99m/19'8"	5.99m/19'8"
Exterior width inc wing mirrors	2.60m/8'6"	2.60m/8'6"	2.60m/8'6"
Body width exc wing mirrors	2.14m/7'0"	2.14m/7'0"	2.14m/7'0"
Overall height inc aerial	2.72m/8'11"	2.72m/8'11"	2.72m/8'11"
Max headroom	1.93m/6'4"	1.93m/6'4"	1.93m/6'4"
Interior width	2.0m/6'7"	2.0m/6'7"	2.0m/6'7"
Max technical permissible laden mass	3500KG	3500KG	3500KG
Mass in running order	2588KG	2554KG	2654KG
Max user payload	873KG	908KG	806KG
Fresh water tank	90L	70L	90L
Waste water tank	70L	70L	70L
Water heater	8L	8L	8L
Leisure Battery	95Ah	95Ah	95Ah
Bed Sizes			
Front Double	2.0m x 1.18m 6'7" x 3'10"	_	-
Front offside single	-	_	1.52m x 0.6m 4'11" x 2'0"
Rear double	-	2.0m x 1.29m 6'7" x 4'2"	2.0m x 1.22m 6'7" x 4'0"
Rear offside single	-	-	-
Rear nearside single	-	-	-

ACCORDO RANGE HIGHLIGHTS:

Size Matters

For those seeking a smaller motorhome, either for driveway storage, ease of parking or for more relaxed use on smaller B roads, the Accordo is the ideal choice. At 5.99m long, Accordo is the same length as our Autoquest CV campervan, but with a little extra width and 6'4" headroom providing a superbly spacious interior feel.

Packaged For Space & Useability

With an abundance of features such as fridge freezer, cooker and hob, CompleteHeat Whale heating system, integrated fresh water and wastewater tanks, fully functioning washroom with shower and living & sleeping spaces, the Accordo packs a big punch for its size.





INTERIOR DESIGN




Designed specifically for the recreational vehicle market, ActivCare fabric has been developed to not only provide supreme style and comfort but also to withstand the rigours associated with RV life.

Developed and tested for water tightness, colour fastness, bleach tolerance and other substances, the material is 'easy clean' and stays looking new for longer.











"The new Accordo furniture colours feature a neutral colour palette with earthy tones to help customers create a comfy and cosy space.

Upholstery and graphics were designed to celebrate the 60th Anniversary of the Elddis brand with Limited Edition touches added throughout."

Emma

Emma Atkinson, Interior Designer



TIBERO WITH PLATINO & LINUM HAITHABU CABINETRY









ADDITIONAL PACK OPTIONS

	Accord	o		105	120	135
Pack code	Pack description	Opti	ons included		ey Indicato ilable, O Av	
OP906	PRO PACK	OP302	External Socket	0	0	o
		OP305	BBQ point	0	0	о
		OP318	External Shower	0	0	o
OP907	AWNING PACK	OP302	External Socket	0	0	о
		OP305	BBQ point	о	0	o
		OP318	External Shower	о	o	o
		OP329	Roll out awning	о	о	o
OP908	RIDER PACK	OP302	External Socket	o	0	o
		OP305	BBQ point	o	o	o
		OP318	External Shower	o	0	o
		OP316	x2 Bike rack	о	0	o
OP909	ADVENTURE PACK	OP302	External Socket	o	0	o
		OP305	BBQ point	0	0	о
		OP318	External Shower	о	o	o
		OP329	Roll out awning	0	0	o
		OP316	x2 Bike rack	о	о	o
OP910	CONNECT+ PACK	OP304	Solar panel	о	o	o
		OP334	Winter Pack	o	0	o
		OP340	Mobile WiFi	o	o	o
OP912	SECURITY PACK	OP506	Alarm	о	0	o
		OP507	Tracker	о	0	o
OP913	ENTERTAINMENT PACK	OP501	USB socket	0	0	o
		OP502	Microwave	0	0	o
		OP503	Shelf pack	0	0	o
		OP504	Dual fuel hob	0	0	о

	Accordo	105 120 135						
	CAB OPTIONS	CAB OPTIONS						
Pack code	Pack description		ey Indicato iilable, O Av					
OP702	Cab Colour Change (Fiat Charge)	0	0	o				
OP722	Engine Upgrade - Auto 140Bhp	0	о	o				
OP739	Engine Upgrade - Auto 180Bhp	0	о	o				
OP741	XT Pack*	0	o					
	STAND ALONE OPTIO	NS						
Pack code	Pack description		ey Indicato iilable, O Av					
OP109	Wrap Around Seating	-	o	-				
OP314	Omnivent I/L Rooflight	0	o	o				
OP330	Tow Bar	0	о	о				
OP332	Rear View System	0	0	o				

*XT Pack - Lounge Pack (10in Radio), Full LED Headlamps, Spare Wheel & Winch.

For full standard equipment listings, please see page 40.

accordo


The superbly sociable compact motorhome.

Upon entering the 2-berth Accordo 105 you will immediately see how sociable a space the front lounge area is.

Using the swivelling captain chairs in the cab and the two side sofas it is capable of seating 6 people for evening entertaining, or simply to spread out for a quieter night in relaxing.

The large, full width washroom incorporates a spacious separate shower cubicle and is located at the rear, adding a real feeling of luxury for such a compact motorhome.

















Of course, the captains chairs up front present a further option for relaxing or plotting the following days journey, both areas seamlessly linked by the fully equipped kitchen, wet room with shower, toilet and sink and a generously sized cupboard for additional storage.







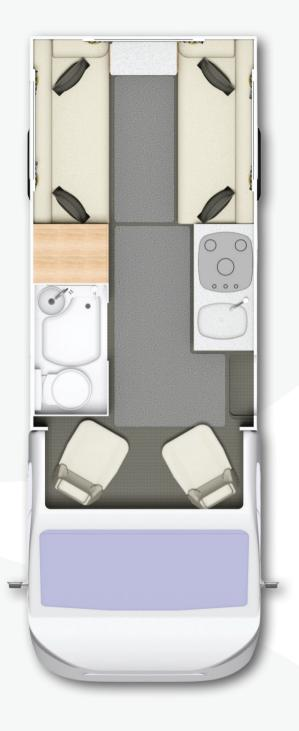
Spacious rear lounge living.

The 2-berth Accordo 120 really is a different proposition to the 105.

The superbly spacious rear lounge with double glazed opening windows on all three sides, plus a skylight ensures the 120 is the true performer in the range when it comes to generous lounge space filled with natural light.










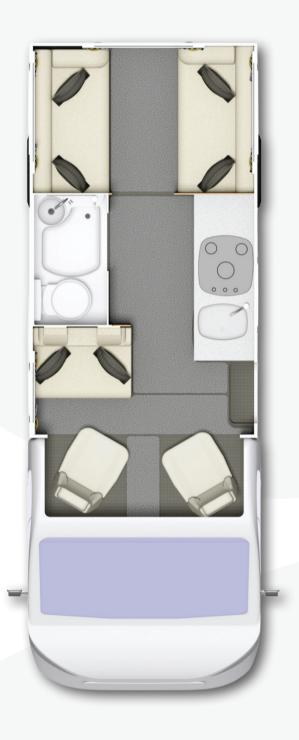
Beautifully proportioned split living layout.

The only motorhome in the compact range with a front dinette-comesmall berth, the 135, with its rear lounge gives an entirely different option again to the 105 and 120.

The front area with the swivelling captain chairs can comfortably seat up to 4 for breakfast, lunch or evening meal with the rear lounge providing a wonderfully bright and airy place to retire to afterwards.

The mid washroom is a fully integrated wet room with shower, toilet and sink whilst the kitchen, as you would expect from an Elddis, is highly equipped.

















The Elddis Autoquest is our core range of motorhomes and is available in 6 popular layouts, from 2 to 6 berth. Built on the Low Line FIAT Series 2 Chassis, it boasts enhanced performance and handling, designed to offer you the perfect travelling and exploring experience, the range starts out with a compact model, the perfectly proportioned 115 and expands into our full length 7.33m line-up.

> Capitalising on the space this footprint provides to produce a choice of diverse layouts to suit all your requirements. Your quest for your perfect motorhome starts here.



motorhomes.

Externally, this fabulous edition, available for one year only, includes alloy wheels, leather steering wheel, chrome air vents and striking new external graphics which incorporate the 60th Anniversary logo and really makes this celebration year range stand out from the crowd.

The 60th Anniversary logo is carried through into the new interior scheme where the stylish new 'Mara' upholstery, a beautiful light grey shade with soft and subtle leatherette accents is offset with subtly tagged 60th Anniversary throw cushions along with new side wall finishes in 'Tibero with Platino' and 'Linum Haithabu'.



60TH ANNIVERSARY DIAMOND EDITION

In celebration of our 60th Anniversary, we are proud to announce the Diamond Edition which will be standard during the 2025 model year on all Elddis coachbuilt

Autoquest	115	150	155	185	194	196
Base Vehicle	1	1	<u>I</u>			
Berths	ŶŶ	พิพิพิพิ	ŵŵŵŵ	<u> </u>	<u></u> ፝ ፝ ፝ ፝ ፝	<u> </u>
Seatbelts	2	4	4	4	4	6
Fiat Ducato Euro 6E Engine Motorhome Chassis	•					
Engine capacity	2.2	2.2	2.2	2.2	2.2	2.2
Engine power	140bhp @ 3550rpm	140bhp @ 3550rpm	140bhp @ 3550rpm	140bhp @ 3550rpm	140bhp @ 3550rpm	140bhp @ 3550rpm
Engine torque manual	350Nm @ 17400rpm	350Nm @ 17400rpm	350Nm @ 17400rpm	350Nm @ 17400rpm	350Nm @ 17400rpm	350Nm @ 17400rpm
Wheels	16" Alloys	16" Alloys	16" Alloys	16" Alloys	16" Alloys	16" Alloys
Tyres	225/75 R16 118 CP	225/75 R16 118 CP	225/75 R16 118 CP	225/75 R16 118 CP	225/75 R16 118 CP	225/75 R16 118 CP
Weights & Dimensions						
Exterior length	6.15m/20'2"	7.33m/24'1"	7.33m/24'1"	7.33m/24'1"	7.33m/24'1"	7.33m/24'1"
Exterior width inc wing mirrors	2.69m/8'10"	2.69m/8'10"	2.69m/8'10"	2.69m/8'10"	2.69m/8'10"	2.69m/8'10"
Body width exc wing mirrors	2.2m/7'3"	2.2m/7'3"	2.2m/7'3"	2.2m/7'3"	2.2m/7'3"	2.2m/7'3"
Overall height inc aerial	2.82m/9'3"	2.82m/9'3"	2.82m/9'3"	2.82m/9'3"	2.87m/9'5"	2.87m/9'5"
Max headroom	2.03m/6'8"	2.03m/6'8"	2.03m/6'8"	2.03m/6'8"	2.08m/6'10"	2.08m/6'10"
Interior width	2.07m/6'10"	2.07m/6'10"	2.07m/6'10"	2.07m/6'10"	2.07m/6'10"	2.07m/6'10"
Max technical permissible laden mass	3500KG	3500KG	3500KG	3500KG	3500KG	3500KG
Mass in running order	2622KG	2909KG	2925KG	2909KG	2970KG	2932KG
Max user payload	839KG	547KG	531KG	547KG	485KG	568KG
Fresh water tank	80L	100L	100L	100L	100L	100L
Waste water tank	40L	70L	70L	70L	70L	70L
Water heater	8L	8L	8L	8L	8L	8L
Leisure Battery	95Ah	95Ah	95Ah	95Ah	95Ah	95Ah
Bed Sizes						
Front Double	2.07m x 1.33m 6'10" x 4'4"	2.07m x 0.96m 6'10" x 3'2"	2.07m x 1.18m 6'10" x 3'10"	2.08m x 1.21m 6'10" x 4'0"	2.07m x 1.02m 6'10" x 3'4"	2.07m x 1.10m 6'10" x 3'7"
Front offside single	1.78m x 0.72m 5'7" x 2'4"	-		-		
Rear double	-	1.92m x 1.38m 6'4" x 4'6"	1.92m x 1.38m 6'4" x 4'6"	-	2.05m x 1.29m 6'9" x 4'3"	2.07m x 1.47m 6'10" x 4'10
Rear offside single	-	-		1.86m x 0.7m 6'1" x 2'4"	1.82m x 0.79m 6'02 x 2'7"	
Rear nearside single	-	-		1.79m x 0.7m 5'10" x 2'4"	1.82m x 0.79m 6'02 x 2'7"	
Drop down bed						1.85m x 1.41m 6'1" x 4'8"

AUTOQUEST RANGE HIGHLIGHTS:

Outstanding Value

The Autoquest remains one of the best-selling ranges of all time. It's award-winning formula, driving performance and unmatched value-for-money continues into the 2025 Season.













The attention to detail and key design elements are what make the Autoquest so popular.

The warm and cosy homely feeling created by the carefully selected interior fabrics and finishes, coupled with the use of strategically positioned LED lighting and Grade III thermal insulation ensures the interior ambience feels just right, all year round.

The use of underslung fresh water and wastewater tanks and space saving CompleteHeat Whale dual fuel heating system frees up interior space for day-to-day use.

Seatbelts for Every Berth

A philosophy since its inception, all Autoquest models seat the same number of people for travelling (with seatbelts) as there are berths.

Out belts = berths policy is one of the key reasons the Autoquest is such a popular family motorhome.

Technology

The range, as expected, is filled with technological features including cab air conditioning, cruise control, DAB radio, tyre pressure monitoring, electric heated wing mirrors, Teleco directional aerial, fully protected mains electrical system with up to 6 sockets and a choice of using site power or leisure battery power for off grid use.

INTERIOR DESIGN



Designed specifically for the recreational vehicle market, ActivCare fabric has been developed to not only provide supreme style and comfort but also to withstand the rigours associated with RV life.

Developed and tested for water tightness, colour fastness, bleach tolerance and other substances, the material is 'easy clean' and stays looking new for longer.



Whilst our standard mattresses are wonderfully snug and comfortable, the Dream+ mattress upgrade, unique to Erwin Hymer Group UK, is a cut above. (Optional)

Dream+ boasts a pocket spring system and blend of natural and sustainable fillings to help regulate body temperature and ensure the best night's sleep.

Dream



"To celebrate the 60th anniversary of the Elddis brand we introduced grey tones and geometric patterns, inspired by diamonds alongside the new furniture scheme and added limited edition touches such as the 60th Anniversary branding to the exterior graphics and throughout the interior.."

Emma

Emma Atkinson, Interior Designer


















TIBERO WITH PLATINO & LINUM HAITHABU CABINETRY



ADDITIONAL PACK OPTIONS

		Autoqu	lest	115	150	155	185	194	196		Autoquest	115	150	155	185	194	19
Pack code	Pack description		Options included	Кеу	Indicato	r: - Unav	vailable,	O Avail	able		CA	B OPTIC	ONS				
OP901	COMFORT PACK	OP101	Dream+ Mattress	-	0	0	o	0	-	Pack code	Pack description				dicator e, O Av		
		OP102	Day Cover Set	-	0	0	0	0	-	OP702	Cab Colour Change						
OP906	PRO PACK	OP302	External Socket	0	0	0	0	0	0		(Fiat Charge)	0	0	0	0	0	
		OP305	BBQ point	0	0	0	0	0	0	OP722	Engine Upgrade - Auto 140Bhp	0	0	0	0	о	
		OP318	External Shower	0	0	0	0	0	0	OP739	Engine Upgrade -						┢
OP907	AWNING PACK	OP302	External Socket	0	0	0	0	0	0		Auto 180Bhp	0	0	0	0	0	L
		OP305	BBQ point	0	0	0	0	0	0	OP741	XT Pack*	o	0	0	0	0	
		OP318	External Shower	0	0	0	0	0	0		STAND	ALONE (OPTIO	NS			
		OP329	Roll out awning	0	0	0	0	0	-	Pack	Pack description			Key In	dicator	:	
		OP344	Roll out awning mounting brackets	-	-	-	-	-	0	code			- Una	vaiĺabl T	e, O Av	ailable	} ⊤
OP908	RIDER PACK	OP302	External Socket	0	0	0	0	0	0	OP330	Tow Bar	0	0	0	0	0	
		OP305	BBQ point	0	0	0	0	0	o	OP332	Rear View System	o	0	0	0	0	
		OP318	External Shower	0	0	0	0	о	o	OP512	Cab Blinds	0	0	0	0	ο	
		OP316	x2 Bike rack	0	-	-	-	-	-	*VT Page	k - Lounge Pack (10in R	rdio) r			lamps	Spare	
		OP331	x4 Bike rack	-	0	0	0	0	0	& W	/inch. (Spare Wheel & W	/inch -	Not A	vailabl	e for Au	itoque	es
OP909	ADVENTURE PACK	OP302	External Socket	0	0	0	0	0	0								
		OP305	BBQ point	о	0	0	0	о	о								
		OP318	External Shower	о	0	0	0	0	o								
		OP329	Roll out awning	0	0	0	0	0	-								
		OP344	Roll out awning mounting brackets	-	-	-	-	-	о								
		OP316	x2 Bike rack	о	-	-	-	-	-								
		OP331	x4 Bike rack	-	0	o	0	о	o								
OP910	CONNECT+ PACK	OP304	Solar panel	0	0	0	0	o	0								
		OP334	Winter Pack	0	0	0	0	о	o								
		OP340	Mobile WiFi	ο	ο	o	o	o	o								
OP911	SKYVIEW+ PACK	OP307	Roof upgrade 1	0	-	-	-	-	o								
		OP308	Roof upgrade 2	-	ο	o	0	o	-								
		OP314	Omnivent I/L rooflight	о	0	0	0	о	o								
		OP328	Skyview cab rooflight	о	0	0	0	о	o								
OP912	SECURITY PACK	OP506	Alarm	о	0	0	0	о	0	1							
		OP507	Tracker	о	0	0	0	о	0								
OP913	ENTERTAINMENT	OP501	USB socket	0	0	0	0	о	0								
	PACK	OP502	Microwave	о	0	0	0	о	o								
		OP503	Shelf pack	0	0	0	0	о	0								
		OP504	Dual fuel hob	0	0	0	0	0	0	1	For full standard e						

Wonderfully compact, perfectly proportioned.


The 115 is the compact model in the Autoquest range yet offers a layout that belies its size. Coming in at 6.15m long, slightly longer than the Accordo range but shorter than the other Autoquest models in the range.

Entering the vehicle towards the rear you find yourself located in the beautifully appointed rear kitchen, providing a wonderful homely feeling. Ahead of you is the conveniently positioned washroom with toilet, sink and shower whilst the centre piece of this model is the large parallel seating area, bathed in natural light from the twin side windows and skylight. Of course, convertible to a large double berth or 2 singles.

A soothing place to unwind and relax in a compact package.





























Traditional in layout, contemporary in nature.

The 4-berth layout of the 7.33m long Autoquest 150 provides a wonderfully traditional take on modern motorhome travel. The spacious parallel front seat along with the swivelling captains chairs provide a warm, cosy and high quality wraparound lounge environment. Converting to a double berth and also housing foldaway Aguti travel seats.

At the rear, is a charming double bedroom with two bedside tables and hanging wardrobes, overhead cabinets and a corner cabinet to the offside. The retractable bed extends fully to 6'4" and our Dream+ mattress is an option on this model.

This popular traditional layout continues to impress.





Increasing space through ingenuity.

Whilst offering a similar wraparound lounge space to the 150, the washroom on the 4-berth 155 is located at the rear, next to the stylish double French bed.

Entering the washroom into the wet room area you'll see the sink, above the toilet, neatly retracts into a space within the vanity cabinet. The shower area with a three quarter length hinged folding door can be folded out to separate the shower from the toilet and sink area, creating a perfect shower cubicle in the entrance to the washroom.

> This ingenious design frees up more space for living areas and provides an alternative take on the Island double bed design of the 150.





















Combined with parallel facing seats up front to give the trademark wraparound lounge, the 185 provides twin single beds at the rear and front convertible to a double.

The front living area can be separated from the rear bedroom, heading through the door to the rear washroom with large separate shower cubicle and a wide wardrobe space.

This unique and incredibly popular layout has an open, airy and spacious feel, in every aspect of the motorhome.









The twin rear bed layout.





Family touring 4-berth with rear garage.

The 194 is an ideal motorhome for families or couples who require expansive space for carrying items such as bikes, outdoor furniture, water sports equipment and more.

With 4-berths and a rear garage, accessible from exterior access doors both sides of the vehicle. The rear raised beds can be used as two singles or a double and the front lounge seats convert to a double bed, ensuring this motorhome has everything you need for a holiday where storage space is a must.




























6-berth, 6 seat belts, standard car driving license.

The rear living area with two parallel seats comes with an occasional table and storage under the sofa seats. When converted to a double bed the area can be separated with a concertina blind that pulls across. Perfect if you're a family of four and want to bring occasional guests along.



The 196 is the only motorhome in the Autoquest range with 6-berths. Achieved with a superb front electric drop-down bed. Barely noticeable as being there during the day, with loads of headroom. Press the down button on the wall and the bed drops down from the ceiling to around half way down the wall. The large double bed is accessed via a ladder that clips onto the side.

Upfront, the large dinette has 4 seat belts and also converts to a double bed providing a superbly useable space for those who plan on touring in high numbers!







STANDARD EQUIPMENT		Accordo)			Autoo	quest		
	105	120	135	115	150	155	185	194	196
COMFORT			■ Star	ndard Eq	uipment	- Unav	ailable		
CompleteHeat Whale 4.7 kW Dual-fuel space-saving heating - fast, powerful and efficient, runs on gas and/or electric with quiet night-time setting - and ducted heating throughout including bathrooms									
Whale Heat Control panel with	-	-	•						-
Modern display with capacitive touch operation									
Precise temperature control for user comfort									
• Standby indication – Gas & Electric (Blue Standby – Orange on)									
Water Temperature Selection (Frost, Eco & High)									
Water temperature heat up status									
Auto dim function									
AC current limit selection									
Proximity sensor (lights up before customer touches panel)									
Single button reset at panel									
Fully adjustable and co-ordinated swivel Captains' seats with armrests	-	-							
Spacious soft-close wardrobes with easy access									
Fixed bed mattresses are lightweight, yet super-supportive with soft-touch Argentum+ anti-bacterial and anti-allergy technology with Silver	-	-	-	-					-
Midi Heki tilting panoramic rooflight with pleated blind and separate flyscreen				-	-	-	-	-	-
Bed frame with easy-lift gas struts for improved-access storage to fixed beds	-	-	-	-					-
Stylish shaped double-glazed opening windows with night ventilation position (excluding cab windows)		-	-						
Easy clean blinds and flyscreens (excluding cab windows)	•	-							
Removable entrance mat			-						
Privacy curtains or room dividers	-	-	-	-				-	-

STANDARD EQUIPMENT		Accordo				Autoo	quest		
	105	120	135	115	150	155	185	194	196
соок			∎ Star	idard Equ	uipment	- Unav	ailable		
Thetford K1520 MK2 Black gloss enamelled oven, grill and 3-burner gas hob with spark ignition, with smoked glass lid.									
Dometic refigerator RSC10.5T Compressor	83L	83L	-	-	-	-	-	-	-
Dometic refrigerator CRX65 Compressor	-	-	60L	-	-	-	-	-	-
Thetford N4090 Absorption refrigerator with freezer compartment	-	-	-	78L	-	-	-	-	-
Dometic RMS 10.5XS Absorption refrigerator with freezer compartment	-	-	-	-	98L	98L	98L	98L	98L
Black gloss enamelled sink with glass lid creating additional work surface and removable drainer									
Polished chrome fittings and taps									
Well lit kitchen work area									
Worktop extensions (selected models)	-		-				-		-

ENTERTAIN		Star	ndard Eq	uipment	- Unav	vailable	
TV points with dedicated locations for comfortable viewing (230V, 12V and aerial connection)							
Teleco Teleplus X2/39U Directional Aerial		-					
Stowaway dining table with dedicated storage							

STANDARD EQUIPMENT		Accordo	•			Auto	quest	2	
	105	120	135	115	150	155	185	194	196
DRIVE			1			1			
16" Alloys									
9" Pioneer Entertainment Touchscreen Unit									
CAB Kit, Includes: Silver Techno Trim, Leather Steering Wheel, Leather Gear Lever.		•							
Remote central locking to cab									
Immobiliser with unique code		-							
Driver and passenger airbags		-							
On-board trip computer									
Cruise Control		-							
ABS brakes with emergency braking assistance		•							
Power steering with adjustable steering wheel position		•							
Door panel storage. Inc, bottle holder & 4 storage areas		•							
12V DIN socket - for 12V power supply from the cab		•							
Headlamp height adjustment		•							
Electrically heated adjustable wing mirrors with direction indicators		•							
USB A+C		•							
Wireless connection for Android Auto / Apple CarPlay is available via the 9" Infotainment system		•							
Daylight running headlights (non-LED)		•							
Fully adjustable co-ordinated cab seats with arm rest		-							
Seat belt reminder		-			-				
Manual Air con									
Electrically operated tinted cab windows		-							
Auto lights & wipers		•							
Removable cab carpet		•							
High level brake light		•		•					
Fix and Go kit (puncture repair)		-							
Painted front bumper and fog lights		-							

STANDARD EQUIPMENT		Accord	0			Auto	oquest		
	105	120	135	115	150	155	185	194	196
PRACTICAL									
GRP underskin to motorhome floor providing a water resistant barrier									
Low level entrance step									
Generous storage area with easy loading via large external access door	-	-		-	-	-	-	-	-
GRP Sunsation High Gloss White sides.	-	-	-						
GRP 'Sunsation' High Gloss Rembrandt Silver sides				-	-	-	-	-	-
Sky-view® opening cab sunroof with blind				-	-	-	-	-	-
Aguti foldaway seat frames with Isofix	-	-	-	-					-
Conveniently placed 12V control panel, incorporating water pump, lighting circuits, fresh water tank level and waste warning light when full									
Rails for rear mounted Fiamma 'Pro' cycle rack									
Contemporary switches, sockets and surrounds									
Fully protected mains electric system with up to six 230V sockets									
Exterior door with window, flyscreen, integrated waste bin, burstproof locking and rain deflector									
Seat bases with space underneath for ample storage of larger, bulky items									
20 Amp switchmode charger / transformer									
25m mains hook-up cable									
Compartment for 2 x gas bottles, with fitted gas regulator									
Magnetic door retainer									
Exterior access battery box with mains electric inlet									
Smoke alarm									
Carbon Monoxide (CO) alarm									
Isolation taps for gas appliances					•				
Easy-Slide' chariot-style socket									
ISOFIX seat frame	-	-		-	-	-	-	-	

STANDARD EQUIPMENT		Accord	0		Autoquest						
	105	120	135	115	150	155	185	194	196		
STYLE					•						
NEW 'Tibero with Platino & Linum Haithabu material scheme, handcrafted dove-tailed drawers, 'Quiet-Close' overhead lockers, removable shelves, co-ordinating flush-fit kitchen units with Chrome inset detail and positive locking throughout											
New Contemporary interior design and luxurious 'Mara' ActivCare with Hi-Performance, lightweight construction, with 4 x co-ordinating scatter cushions as standard and 2x arm rests as standard		-		-							
Porcelain white worktops throughout, including bathroom unit tops		-									
Rear wrap around overhead locker design	-	-		-	-	-	-	-			
Kitchen locker doors with concealed catches											
Stylish overcab Pod											
LED Awning light											
LED interior spotlights with concealed lights above overhead lockers (saving up to 80% battery consumption)											
ABS Handles											
ABS bumper with twin fog and reversing lights											
New Alloy Wheels, leather steering wheel and chrome air vents											
Removable luxurious loose fit carpet in 'Twist with Pewter' with 'Heno Grey' Heno Grey binding and press-studs											
Twine' easy clean heavy-duty vinyl flooring											
Kromex badges (Elddis logo, front and rear)											
New Graphics Set											
400 x 400 MPK rooflight		•									
Dometic Midi Heki											

STANDARD EQUIPMENT	Accordo			Autoquest							
	105	120	135	115	150	155	185	194	196		
WASH											
100L underslung fresh water tank with manual water fill system	-	-	-	-							
80L underslung fresh water tank with manual water fill system	-	-	-		-	-	-	-	-		
90L fresh water tank with manual water fill system		-		-	-	-	-	-	-		
70L fresh water tank with manual water fill system	-	-	-	-	-	-	-	-	-		
Underslung waste water tank 70 litre	-	-	-	-							
Underslung waste water tank 40 litre	-	-	-		-	-	-	-	-		
Waste water tank 70 litre				-	-	-	-	-	-		
Whale Expanse dual-fuel underslung 8L water heater									-		
Eco Camel Orbit water-saving Halo shower head with built-in Aircore Technology					-						
'Boutique' washbowl basin with click-clack plug and swan-neck mixer tap						-	-				
Chrome-effect bathroom accessories, plus additional towel hooks							-				
Thetford toilet with auto fill flush from on-board water tank					•						
Domestic style bathroom door with high quality privacy lock											

OUR SUPPLIERS



Every one of our leisure vehicles proudly carries the NCC approved badge of quality. Elddis, Xplore and Buccaneer are trademarks of Erwin Hymer Group UK Ltd. Company Registration No. 02433663 England & Wales

This brochure does not constitute an offer by Erwin Hymer Group UK Ltd. Erwin Hymer Group UK Ltd reserves the right to, and does alter from time to time, technical specifications, prices and model ranges as materials, model improvements and conditions require, and can accept no responsibility for discrepancies between these and subsequent models shown. This brochure is for guidance purposes only. Please be sure to check our full current and technical specifications with your retailer before placing your order. Please note that Approved Retailers are not the agents of Erwin Hymer Group UK Ltd. Accordingly they have no authority to bind Erwin Hymer Group UK Ltd or to make any representation or undertaking whatsoever on behalf of Erwin Hymer Group UK Ltd. Props shown in this brochure are for photographic purposes only and are not included in the specification. Bed covers and additional scatter cushions shown are for demonstration purposes only, similar co-ordinating sets are available to purchase from your Erwin Hymer Group UK Ltd retailer. Elddis, Xplore and Buccaneer products are covered against water ingress damage for 10 years from the original date of purchase of a new product. This applies to water ingress through any permanently sealed seam joints. If you purchase this vehicle as a used vehicle it may be possible to transfer the unexpired term of the warranty cover (up to a maximum of six years commencing at the original date of purchase from new). Full Terms and Conditions, including service intervals and exclusions can be found on the Elddis website www.elddis.co.uk or by telephoning Erwin Hymer Group UK Ltd Customer Care Team.

so f 0

FIND OUT MORE



Scan the relevant QR code to view a 360 degree virtual tour of your chosen model.



The Elddis, Xplore and Buccaneer brands are proudly part of the European wide Erwin Hymer Group. www.erwinhymergroup.com

SOCIAL MEDIA

@ElddisBuccaneer

@elddis__buccaneer_

